*LMI obtained from the Office for National Statistics and Gov.uk. Poster Last updated August 2020

** Data used in this poster covers the period April - June 2020 and includes furloughed workers

Cambridgeshire & Peterborough LEP

South Kesteven, South Holland, Rutland, Fenland, Forest Heath, Huntingtonshire, East Cambridgeshire, St Edmundsbury, South Cambridgeshire, Uttlesford, North Hertfordshire





Employment

UK - 76.4% LEP - 78.6%



Unemployment

UK - 3.9% LEP - 3.1%

16-64 year old population = 1,022,600 Total population = 1,681,100

Full-Time Salary



UK Average - £30,212 LEP Average - £28,891

Self-Employment



120,400 people in the region are self-employed

Apprenticeships

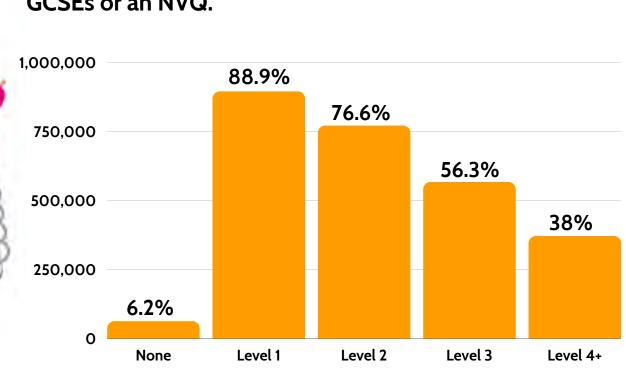
There are approximately 482 live vacancies within a 40 mile radius of Cambridge, including...

- Chef
- Customer Service
- Medicine Counter Assistant
- Refrigeration
- I.T Engineering
- Dental Nurse
- Carpenter
- Equine Grooming
- Digital Marketing
- Landscaper

Plus many more! Find local opportunities on www.apprenticeships.gov.uk/

Qualification levels

771,700 people have at least a level 2 qualification such as GCSEs or an NVQ.



Where do people work right now?

Most jobs

Wholesale & Retail - 124,000 (15.7%)

Health & Social Care - 92,000 (11.7%)

Manufacturing - 84,000 (10.7%)

Administration - 79,000 (10%)

Education - 79,000 (10%)

Fewest jobs

Arts & Entertainment - 16,000 (2%)

Real Estate - 11,000 (1.4%)

Water, Sewerage & Waste - 9,000 (1.1%)

Electricity, Gas & Air - 1,750 (0.2%)

Mining, Quarrying & Utilities - 800 (0.1%)

Growth Sectors

Wholesale and Retail

Creative, Digital & IT

Health and Social Care

Professional Services

Construction

There are many other sectors that will grow in your region.

What are some of the region's big name companies?





AstraZenec









*LMI obtained from the Office for National Statistics and Gov.uk. Poster last updated August 2020

** Data used in this poster covers the period April - June 2020 and includes furloughed workers

Derby, Derbyshire, Nottingham, Nottinghamshire LEP

Amber Valley, Ashfield, Bassetlaw, Bolsover, Broxtowe, Chesterfield, Derby City, Derbyshire Dales, Erewash, Gedling, High Peak, Mansfield, North East Derbyshire, Nottingham City, Rushcliffe, South Derbyshire, Newark & Sherwood





Employment

UK - 76.4% LEP - 75.5%



Unemployment

UK - 3.9% LEP - 3.8%

16-64 year old population = 1,383,100 Total population = 2,207,500

Full-Time Salary



UK Average - £30,414 LEP Average - £29,895

Self-Employment



151,000 people in the region are self-employed

Apprenticeships

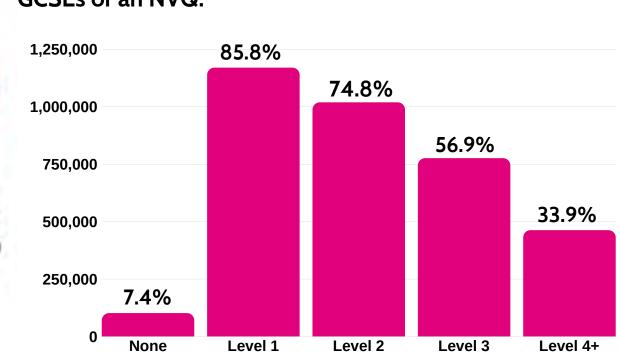
There are approximately 718 live vacancies within a 40 mile radius of Nottingham, including...

- Science Technician
- Project Coordinator
- Customer Service
- Furniture Manufacturing
- Health & Safety Officer
- Accounts & Payroll Assistant
- Telecoms Engineer
- Teaching Assistant
- Laser Cutter
- Software Development

Plus many more! Find local opportunities on www.apprenticeships.gov.uk/

Qualification levels

1,018,800 people have at least a level 2 qualification such as GCSEs or an NVQ.



Where do people work right now?

Most jobs

Wholesale & Retail -150,000 (16.2%)

Health & Social Care - 132,000 (14.3%)

Manufacturing - 125,000 (13.5%)

Education - 89,000 (9.6%)

Administration - 70,000 (7.6%)

Fewest jobs

Real Estate - 14,000 (1.4%)

£ Financial & Insurance - 12,000 (1.3%)

Property | Electricity, Gas & Air - 7,000 (0.8%)

Water, Sewerage & Waste - 7,000 (0.8%)

Mining, Quarrying & Utilities - 1,250 (0.1%)

Growth Sectors



Health and Social Care



I.T and Cyber Security

Energy

There are many other sectors that will grow in your region

What are some of the region's big name employers?

















*LMI obtained from the Office for National Statistics and Gov.uk. Poster last updated August 2020

** Data used in this poster covers the period April - June 2020 and includes furloughed workers

Leicester & Leicestershire LEP

Melton, Charnwood, NW Leicestershire, Leicester, Blaby, Harborough, Hinckley & Bosworth, Oadby & Wigston





Employment

UK - 76.4% **LEP - 77.7%**



Unemployment

UK - 3.9% LEP - 3.4%

16-64 year old population = 667,700 *Total population = 1,053,500*

Full-Time Salary



UK Average - £30,414 LEP Average - £27,305

Self-Employment



64,000 people in the region are self-employed

Apprenticeships

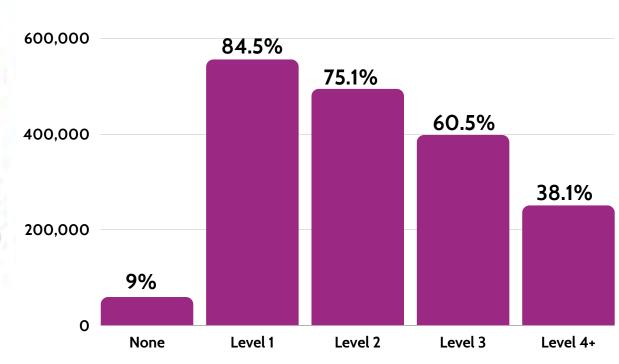
There are approximately 1,006 live vacancies within a 40 mile radius of Leicester, including...

- Estate Agent
- Business and Administration
- Digital Marketing
- Building Services Engineer
- Pharmacy Assistant
- Electro-mechanics Engineer
- Equine Care/Groom
- Software Tester
- I.T & Infrastructure Support
- Mortgage & Insurance Adviser

Plus many more! Find local opportunities on www.apprenticeships.gov.uk/

Qualification levels

494,100 people have at least a level 2 qualification such as GCSEs or an NVQ.



Where do people work right now?

Most jobs

Wholesale & Retail - 75,000 (15.9%)



Health & Social Care - 53,000 (11.2%)

Education - 47,000 (10%)

Administration - 41,000 (8.7%)

Fewest jobs

Arts & Entertainment - 11,000 (2.3%)

Electricity, Gas & Air - 6,000 (1.3%)

Real Estate - 6,000 (1.3%)

Water, Sewerage & Waste - 2,500 (0.5%)

Mining, Quarrying & Utilities - 2,000 (0.4%)

Growth Sectors

Health & Social Care

Care Workers

Logistics & Distribution

Wholesale and Retail

Professional & Financial Services

There are many other sectors that will grow in your region.

What are some of the region's big name companies?











*LMI obtained from the Office for National Statistics and Gov.uk. Poster last updated August 2020

** Data used in this poster covers the period April - June 2020 and includes furloughed workers

New Anglia LEP

Great Yarmouth, Norwich, Lowesoft, King's Lynn, Bury St Edmunds, Wells-Next-the-Sea, Cambridge, Ipswich, Haverhill, Stanstead, Felixstowe & Harwich



Employment

UK - 76.4% LEP - 78.2%



Unemployment

UK - 3.9% LEP - 3.1%

16-64 year old population = 976,900 Total population = 1,662,200

Full-Time Salary



UK Average - £30,414 LEP Average - £27,882

Self-Employment



124,000 people in the region are self-employed

Apprenticeships

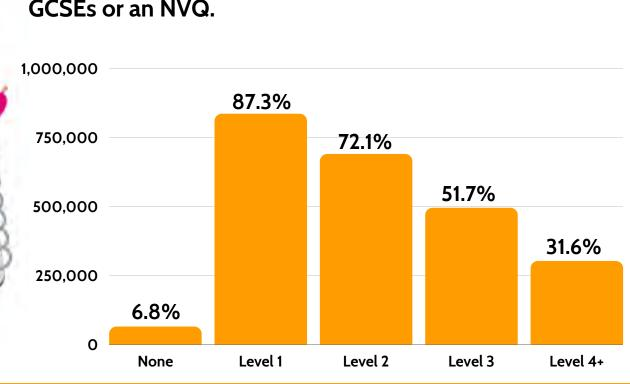
There are approximately 207 live vacancies within a 40 mile radius of Thetford, including...

- Optical Assistant
- Paraplanner
- Welder
- Vehicle Body Repair
- Junior Content Producer
- Care Coordinator
- Payroll Administrator
- Landscaper
- Fitness Instructor
- Animal Care

Plus many more! Find local opportunities on www.apprenticeships.gov.uk/

Qualification levels

690,600 people have at least a level 2 qualification such as GCSEs or an NVQ.



Where do people work right now?

Most jobs

Wholesale & Retail - 116,000 (17.1%)

••• Health & Social Care - 94,000 (13.8%)

Manufacturing - 65,000 (9.6%)

Administration - 62,000 (9.1%)

Solution - 59,000 (8.7%)

Fewest jobs

Information Technology - 15,000 (2.2%)

Real Estate - 9,000 (1.3%)

Water, Sewerage & Waste - 7,000 (1%)

Electricity, Gas & Air - 3,000 (0.4%)

Mining, Quarrying & Utilities - 1,250 (0.2%)

Growth Sectors

Construction & Manufacturing

Energy

Digital, Creative & IT

Wholesale and Retail

Health and Social Care

There are many other sectors that will grow in your region.

What are some of the region's big name companies?

















*LMI obtained from the Office for National Statistics and Gov.uk. Poster last updated August 2020

** Data used in this poster covers the period April - June 2020 and includes furloughed workers

South East Midlands LEP

Corby, Kettering, Daventry, Northampton, South Northamptonshire, Milton Keynes, Luton, Central Bedfordshire, Bedford, Wellingborough & East Northamptonshire





Employment

UK - 76.4% LEP - 79.6%



Unemployment

UK - 3.9% LEP - 3.2%

16-64 year old population = 1,264,500 Total population = 2,034,200

Full-Time Salary



UK Average - £30,414 LEP Average - £30,149

Self-Employment



151,200 people in the region are self-employed

Apprenticeships

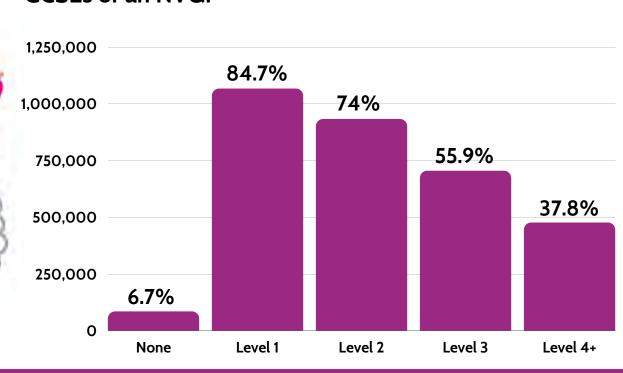
There are approximately 601 live vacancies within a 40 mile radius of Northampton, including...

- Support Worker
- Recruitment Consultant
- Graphic Design
- Digital Marketing
- Vehicle Paint Technician
- Dental Nursing
- Finance and Insurance
- Chef
- Website Designer
- Transport Operator

Plus many more! Find local opportunities on www.apprenticeships.gov.uk/

Qualification levels

933,100 people have at least a level 2 qualification such as GCSEs or an NVQ.



Where do people work right now?

Most jobs

Wholesale & Retail - 171,000 (17.7%)

Administration - 108,000 (11.2%)

W Health & Social Care - 107,000 (11.1%)

Manufacturing - 92,000 (9.5%)

Education - 85,000 (8.8%)

Fewest jobs

E Finance & Insurance - 24,000 (2.5%)

Real Estate - 16,000 (1.7%)

Water, Sewerage & Waste - 5,000 (0.5%)

Electricity, Gas & Air - 3,000 (0.3%)

Mining, Quarrying & Utilities - 225 (0.01%)

Growth Sectors

Health and Social Care

Professional Services

Manufacturing & Technology

Wholesale and Retail

There are many other sectors that will grow in your region.

Transport & Logistics

What are some of the region's big name companies?













