*LMI obtained from the Office for National Statistics and Gov.uk. Poster last updated August 2020

** Data used in this poster covers the period April - June 2020 and includes furloughed workers

Black Country LEP

Dudley, Sandwell, Walsall & City of Wolverhampton



Employment

UK - 76.4% LEP - 70.8%



Unemployment

UK - 3.9% LEP - 5.5%

16-64 year old population = 732,900 Total population = 1,193,400

Full-Time Salary



UK Average - £30,414 LEP Average - £27,736

Self-Employment



64,800 people in the region are self-employed

Apprenticeships

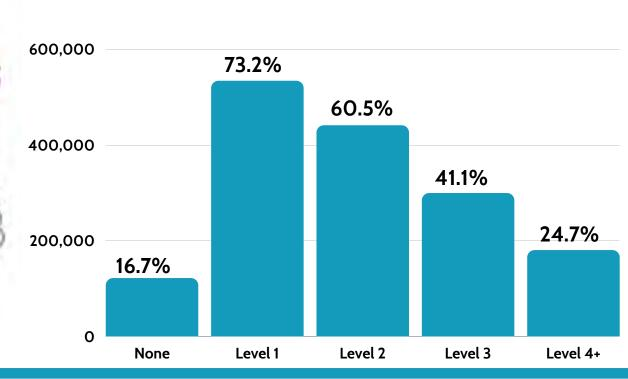
There are approximately 976 live vacancies within a 40 mile radius of Walsall, including...

- Recruitment Consultant
- Customer Service
- Business & Administration
- Network Engineer
- Software Development
- Dental Nursing
- Pharmacy Assistant
- Childcare
- Assistant Cardiac Physiologist
- Care Work

Plus many more! Find local opportunities on www.apprenticeships.gov.uk/

Qualification levels

441,000 people have at least a level 2 qualification such as GCSEs or an NVQ.



Where do people work right now?

Most jobs

Wholesale & Retail - 86,000 (19.1%)

••• Health & Social Care - 65,000 (14.4%)

Manufacturing - 65,000 (14.4%)

Education - 43,000 (9.6%)

____ Administration - 35,000 (7.8%)

Fewest jobs

Finance & Insurance - 9,000 (2%)

Information Technology - 7,000 (1.6%)

Water, Sewerage & Waste - 4,500 (1%)

Electricity, Gas & Air - 1,750 (0.4%)

Mining, Quarrying & Utilities - 10 (0.001%)

Growth Sectors

Creative and Digital

Transport

Advanced Manufacturing

Environmental Technology

Health and Social Care

There are many other sectors that will grow in your region

















*LMI obtained from the Office for National Statistics and Gov.uk. Poster last updated August 2020

** Data used in this poster covers the period April - June 2020 and includes furloughed workers

Coventry and Warwickshire LEP

North Warwickshire, Warwick, Rugby, Stratford Upon Avon, Coventry, Nuneaton & Bedworth





Employment

UK - 76.4% LEP - 77.4%



Unemployment

UK - 3.9% LEP - 3.3%

16-64 year old population = 594,300 Total population = 937,800

Full-Time Salary



UK Average - £30,414 LEP Average - £30,009

Self-Employment



65,800 people in the region are self-employed

Apprenticeships

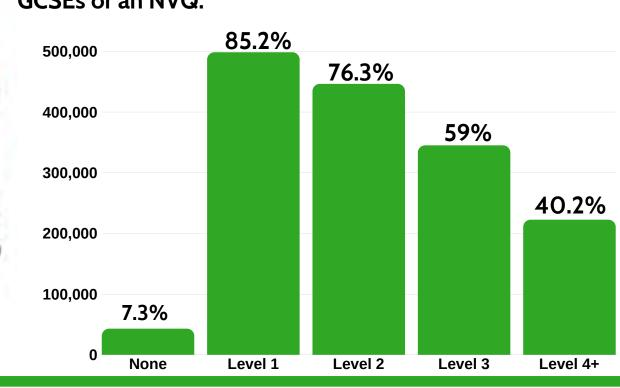
There are approximately 1,024 live vacancies within a 40 mile radius of Coventry, including...

- Accounts/Finance Assistant
- Childcare
- Social Media Marketing
- Software Development
- Pharmacy Assistant
- Manufacturing Operatives
- Florist
- Project Management
- Control Tower Forwarder
- Tool Maker

Plus many more! Find local opportunities on www.apprenticeships.gov.uk/

Qualification levels

446,200 people have at least a level 2 qualification such as GCSEs or an NVQ.



Where do people work right now?

Most jobs

Wholesale & Retail - 73,000 (15.9%)



Health & Social Care - 53,000 (11.6%)

Education - 45,000 (9.8%)

Administration - 41,000 (9%)

Fewest jobs

Arts & Entertainment-8,000 (1.7%)

Real Estate - 6,000 (1.3%)

Electricity, Gas & Air - 6,000 (1.3%)

Water Sewerage & Waste - 4,500 (1%)

Mining, Quarrying & Utilities - 100 (0.02%)

Growth Sectors

Automotive

Culture & Tourism

Health and Social Care

Advanced Manufacturing

Transport and Storage

There are many other sectors that will grow in your region





















*LMI obtained from the Office for National Statistics and Gov.uk. Poster last updated August 2020

** Data used in this poster covers the period April - June 2020 and includes furloughed workers

GFirst LEP

Gloucester, Tewkesbury, Cheltenham, Stroud, Forest of Dean & Cotswold



Employment

UK - 76.4%

LEP - 82.4%



Unemployment

UK - 3.9% LEP - 2.9%

16-64 year old population = 384,400 Total population = 633,600

Full-Time Salary



UK Average - £30,414 LEP Average - £29,895

Self-Employment

National



54,000 people in the region are self-employed

Apprenticeships

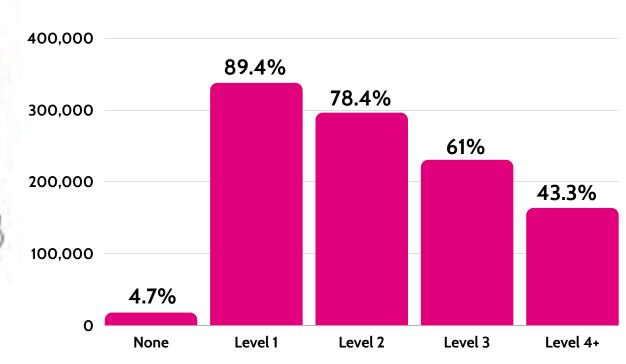
There are approximately 555 live vacancies within a 40 mile radius of Cheltenham, including...

- Digital Marketing
- Dental Nurse
- Fitness
- Medical Laboratory Assistant
- Property Maintenance
- IT Infrastructure
- Gardening & Landscaping
- Childcare
- Healthcare
- Accountancy

Plus many more! Find local opportunities on www.apprenticeships.gov.uk/

Qualification levels

296,300 people have at least a level 2 qualification such as GCSEs or an NVQ.



Where do people work right now?

Most jobs

Wholesale & Retail - 44,000 (15.3%)

Health & Social Care - 41,000 (14.3%)

Manufacturing - 34,000 (11.8%)

Accommodation & Food - 26,000 (9.1%)

Education - 24,000 (8.4%)

Fewest jobs

Arts and Entertainment - 7,000 (2.4%)

Real Estate - 5,000 (1.7%)

Electricity, Gas & Air - 2,500 (0.9%)

Water, Sewerage & Waste - 1,750 (0.6%)

Mining, Quarrying & Utilities - 300 (0.1%)

Growth Sectors

Cyber Technology

Agricultural Technology

Advanced Manufacturing

Professional services

Green Energy

There are many other sectors that will grow in your region















*LMI obtained from the Office for National Statistics and Gov.uk. Poster last updated August 2020

** Data used in this poster covers the period April - June 2020 and includes furloughed workers

Greater Birmingham & Solihull LEP

Birmingham, Cannock Chase, Lichfield, Solihull, Tamworth & East Staffordshire





Employment

UK - 76.4% LEP- 71.2%



Unemployment

UK - 3.9% LEP - 6.7%

16-64 year old population = 1,276,400 Total population = 2,040,300

Full-Time Salary



UK Average - £30,414 LEP Average - £29,603

Self-Employment



128,700 people in the region are self-employed

Apprenticeships

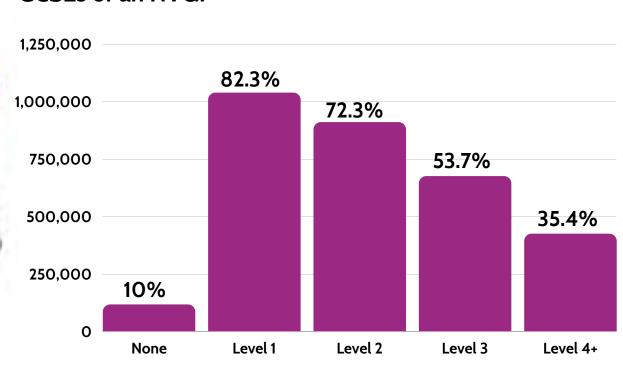
There are approximately 961 live vacancies within a 40 mile radius of Birmingham including...

- Digital Marketing
- Business and Administration
- Pharmacy Assistant
- Multi-skilled Engineer
- Infrastructure Technician
- Assistant Accountant
- Software Developer
- Police Officer
- Electrical Installation
- Health & Social Care

Plus many more! Find local opportunities on www.apprenticeships.gov.uk/

Qualification levels

910,900 people have at least a level 2 qualification such as GCSEs or an NVQ.



Where do people work right now?

Most jobs

Wholesale & Retail - 145,000 (15.5%)



Administration - 100,000 (10.7%)

Manufacturing - 91,000 (9.8%)

Education - 89,000 (9.5%)

Fewest jobs

Arts & Entertainment - 17,000 (1.8%)

Real Estate - 16,000 (1.7%)

Water, Sewerage & Waste - 5,000 (0.5%)

Electricity, Gas & Air - 1,000 (0.1%)

Mining, Quarrying & Utilities - 175 (0.01%)

Growth Sectors

Health and Social Care

Life Sciences

Food & Drink Services

Professional & Finance Services

Creative Industries

There are many other sectors that will grow in your region

















*LMI obtained from the Office for National Statistics and Gov.uk. Poster last updated August 2020

** Data used in this poster covers the period April - June 2020 and includes furloughed workers

Stoke-on-Trent and Staffordshire LEP

Staffordshire Moorlands, Stoke-On-Trent, Stafford, Newcastle under Lyme & South Staffordshire



Employment

UK - 76.4%

LEP - 78.1%



Unemployment

UK - 3.9% LEP - 3.1%

16-64 year old population = 695,200 Total population = 1,131,100

Full-Time Salary



UK Average - £30,414 LEP Average - £27,242

Self-Employment



70,200 people in the region are self-employed

Apprenticeships

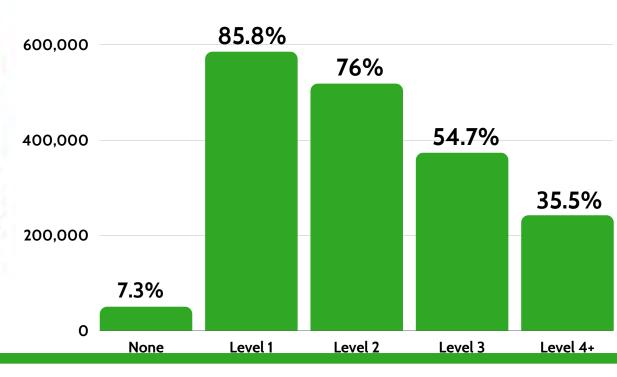
There are approximately 1,043 live vacancies within a 40 mile radius of Stafford, including...

- Tool Making
- Business and Administration
- Autocare Technician
- I.T Engineer
- Website Developer
- Pharmacy Assistant
- Finance and Insurance
- Digital Marketing
- Quality Engineer
- Teaching Assistant

Plus many more! Find local opportunities on www.apprenticeships.gov.uk/

Qualification levels

518,200 people have at least a level 2 qualification such as GCSEs or an NVQ.



Where do people work right now?

Most jobs

Wholesale & Retail - 85,000 (18.2%)

W Health & Social Care - 65,000 (13.9%)

Manufacturing - 62,000 (13.3%)

Education - 38,000 (8.2%)

Administration - 35,000 (7.5%)

Fewest jobs

Finance & Insurance - 6,000 (1.3%)

Real Estate - 6,000 (1.3%)

Water, Sewerage & Waste - 3,500 (0.8%)

Electricity, Gas & Air - 450 (0.1%)

Mining & Quarrying - 225 (0.04%)

Growth Sectors



Energy



Advanced Manufacturing



Health and Social Care



Construction & Engineering



Wholesale and Retail

There are many other sectors that will grow in your region

















*LMI obtained from the Office for National Statistics and Gov.uk. Poster last updated August 2020

** Data used in this poster covers the period April - June 2020 and includes furloughed workers

The Marches LEP

Herefordshire, Shropshire, Telford & Wrekin



Employment

UK - 76.4% LEP - 78.7%



Unemployment

UK - 3.9% LEP - 3.4%

16-64 year old population = 413,900 Total population = 690,200

Full-Time Salary



UK Average - £30,414 LEP Average - £27,554

Self-Employment

National



63,100 people in the region are self-employed

Apprenticeships

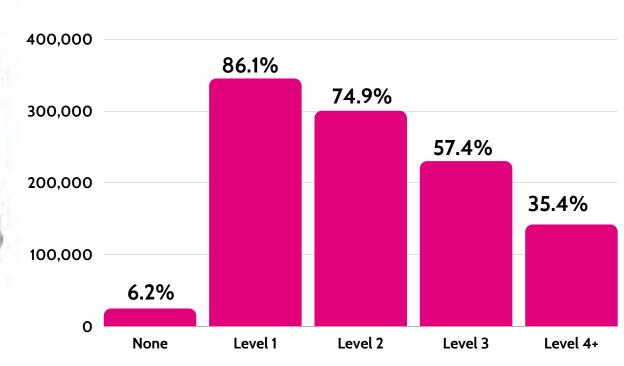
There are approximately 573 live vacancies within a 40 mile radius of Shrewsbury, including...

- Horse Care
- Teaching Assistant
- Pharmacy Assistant
- Adult Care Worker
- Business & Administration
- Vehicle Maintenance & Repair
- Digital Marketing
- Commis Chef
- Digital Engineer
- Medical Administrator

Plus many more! Find local opportunities on www.apprenticeships.gov.uk/

Qualification levels

300,300 people have at least a level 2 qualification such as GCSEs or an NVQ.



Where do people work right now?

Most jobs

Wholesale & Retail - 49,000 (17.5%)

Health & Social Care - 40,000 (14.3%)

Manufacturing - 38,000 (13.6%)

Education - 26,000 (9.3%)

Administration - 21,000 (7.5%)

Fewest jobs

Arts & Entertainment - 5,000 (1.8%)

Finance & Insurance - 4,500 (1.6%)

Water, Sewerage & Waste - 3,000 (1.1%)

Electricity, Gas & Air - 400 (0.1%)

Mining, Quarrying & Utilities - 250 (0.1%)

Growth Sectors

Health and Social Care

Energy

Transport

I.T and Cyber Security

Advanced Manufacturing

There are many other sectors that will grow in your region

What are some of the region's big name companies?







CATERPILLAR



Balfour Beatty

enterprise







*LMI obtained from the Office for National Statistics and Gov.uk. Poster last updated August 2020

** Data used in this poster covers the period April - June 2020 and includes furloughed workers

Bristol, North Somerset, South Gloucestershire, Bath & North East Somerset





Employment

UK - 76.4% LEP - 79.0%



Unemployment

UK - 3.9% LEP - 3.9%

16-64 year old population = 742,600 Total population = 1,152,100

Full-Time Salary



UK Average - £30,414 LEP Average - £30,680

Self-Employment



92,900 people in the region are self-employed

Apprenticeships

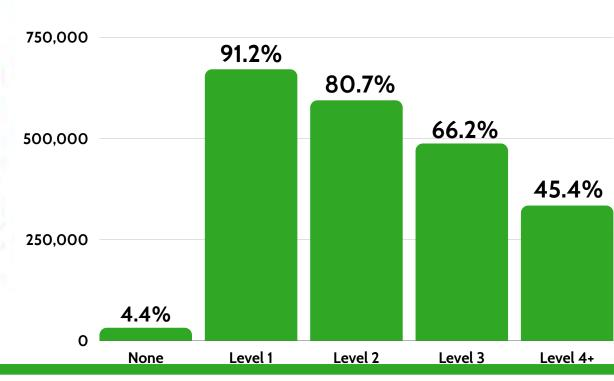
There are approximately 330 live vacancies within a 40 mile radius of Bristol, including...

- Mental Health Support Worker
- Business and Administration
- Sports Coaching
- Vehicle Maintenance & Repair
- Accounting
- Dental Nursing
- Software Engineering
- Pharmacy Assistant
- Teaching Assistant
- Digital Marketing

Plus many more! Find local opportunities on www.apprenticeships.gov.uk/

Qualification levels

594,200 people have at least a level 2 qualification such as GCSEs or an NVQ.



Where do people work right now?

Most jobs



Health & Social Care - 83,000 (14%)

Science & Technology - 55,000 (9.3%)

Education - 55,000 (9.3%)

Administration - 47,000 (7.9%)

Fewest jobs

Arts & Entertainment - 14,000 (2.4%)

Real Estate - 10,000 (1.7%)

Water, Sewerage & Waste - 7,000 (1.2%)

Electricity, Gas & Air - 2,500 (0.4%)

Mining, Quarrying & Utilities - 225 (0.03%)

Growth Sectors











There are many other sectors that will grow in your region

What are some of the region's big name companies?



















*LMI obtained from the Office for National Statistics and Gov.uk. Poster last updated August 2020

** Data used in this poster covers the period April - June 2020 and includes furloughed workers

Worcestershire LEP

Wyre Forest, Bromsgrove, Redditch, Malvern Hills, Worcester & Wychavon



Employment

UK - 76.4% LEP - 79.1%



Unemployment

UK - 3.9% LEP - 2.5%

16-64 year old population = 353,600 Total population = 592,100

Full-Time Salary



UK Average - £30,414 LEP Average - £27,549

Self-Employment

National



42,700 people in the region are self-employed

Apprenticeships

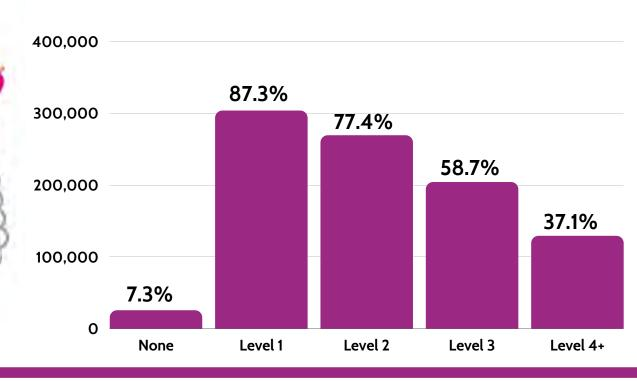
There are approximately 787 live vacancies within a 40 mile radius of Worcester including...

- Digital Marketing
- Optical Assistant
- Software Developer & Tester
- Digital Printer
- Pharmacy Dispenser
- Hair and Beauty
- Chef
- Childcare
- Dental Nursing
- Laboratory & Food Technician

Plus many more! Find local opportunities on www.apprenticeships.gov.uk/

Qualification levels

269,300 people have at least a level 2 qualification such as GCSEs or an NVQ.



Where do people work right now?

Most jobs

Wholesale & Retail - 42,000 (16.7%)

—— Health & Social Care - 34,000 (13.5%)

Manufacturing - 34,000 (13.5%)

____ Administration - 25,000 (9.5%)

Education - 23,000 (9.1%)

Fewest jobs

Arts & Entertainment - 6,000 (2.4%)

E Finance & Insurance - 4,000 (1.6%)

Water, Sewerage & Waste - 2,000 (0.8%)

Electricity, Gas & Air - 300 (0.1%)

Mining, Quarrying & Utilities - 75 (0.02%)

Growth Sectors

Health and Social Care

Cyber Security & Defence

Agri-Food & Agri-Tech

Advanced Manufacturing

Leisure and Tourism

There are many other sectors that will grow in your region

What are some of the region's big name companies?







halfords





